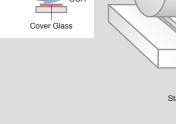
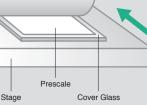





Pressure Measurement Film **PRESCALE** Application Examples [No.20] **Measured Object Benefits** Uses Quality improvement number of defects 0 To check pressure uniformity of film attaching equipment Reduction in adjustment time Film Attaching Equipment Examples of relevant products Industry **Touch panels and LCDs** Smartphones **Tablet PCs** Checking drum (roller) pressure uniformity when attaching Applications functional films (OCA, AG, AR, polarizing plates, etc.) to cover glass and touch panels When functional films such as OCA are attached to cover glass, the film is placed on the adsorption pad of the Challenges drum. The drum is then rotated and pressure is applied against the underlying stage, where the functional film is affixed to the cover glass. If the pressure balance during this process is incorrect, air bubbles, wrinkles, positional displacement and other errors may occur, causing product failures. **Product used: Prescale (Ultra Low Pressure LLLW,** Measure-**Extreme Low Pressure 4LW)** ment Prescale is placed between the cover glass and drum, then pressure is applied under normal conditions. The Prescale film is then removed and the color is evaluated to determine process performance. It is easy to evaluate if the stage and drum are balanced, thus determining the presence of dust or shavings on the drum. Film attaching equipment Pressure distribution measurement Drum using Prescale Drum \bigcirc 0 -OCA OCA attaching equipment Photo provided by FUK Co., Ltd. Cover Glass Attaching section











Quality problems are easily detectable and output yield is improved.

Time loss prevention

Pressure uniformity can be quickly checked during design and maintenance.

Without using Prescale

When Prescale is not used, attaching results must be evaluated. Adjustments require repeated trial and error to resolve defects. This process will result in material loss and increase design adjustment time.

With Prescale

Pressure distributions are validated during actual use conditions. By checking pressure uniformity in advance, quality improvements and design adjustment time reductions can be achieved.

*Note the specifications and performance data described in this catalog are subject to change without notice for the purpose of improvement. The images provided are used for illustration purposes only and may differ slightly from actual products.



Benefits of

Prescale

Sensor Products Inc. 300 Madison Avenue Madison, NJ 07940 USA Phone: 1.973.884.1755 Fax: 1.973.884.1699 www.sensorprod.com



Sensor Products, Inc. is an authorized distributor for Fujifilm Prescale® in the U.S.A., Canada, Mexico & the Caribbean only. Fujifilm Prescale® is a registered trademark of Fujifilm Corp. ©2014 Sensor Products, Inc. Updated 04-15-2014